

La Cuisine International











La Cuisine International 2005 NW 115th Ave. Miami, FL 33172 Phone: (305) 418 0010 www.lacuisineinternational.com

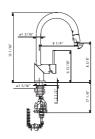
DESIGNER SERIES - FAUCETS

KFPD1100



Chrome Finish

Solid brass construction Ceramic disc cartridge Backflow prevention Spray head extends to 24" long Dual spray mode (spray or stream) Requires 1 3/8" diameter hole Rated at 2.2 USGPM, 8.3 L/min.

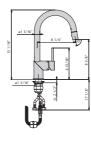


KFPD1150



Satin Nickel Finish

Solid brass construction Ceramic disc cartridge Backflow prevention Spray head extends to 24" long Dual spray mode (spray or stream) Requires 1 3/8" diameter hole Rated at 2.2 USGPM, 8.3 L/min.



KF10A



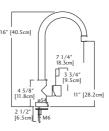
High Arc Stainless Steel Gooseneck Faucet

Commercial satin finish

Solid stainless steel construction

Ceramic disc valve Flow – aerated stream 3/8" flexible braided hose x 22" long Requires 1 1/2" diameter hole

Faucet can accommodate a countertop thickness up to 1 1/2" Water saver faucet rated at 2.2 USGPM, 8.3 L/min.

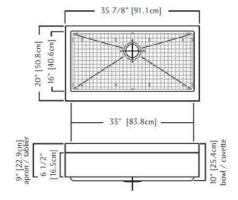


DESIGNER SERIES - FARMHOUSE SINKS

KCFS36A/10-10BG



- Linear front apron
- 10 mm radius coved corners
- Base cabinet size 36"



Optional Accessories



MB1612



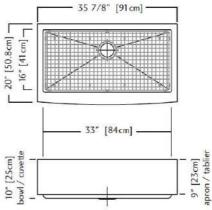


Included Accessories

KCFS36B/10-10BG



- Bow front apron
- 10 mm radius coved corners
- Base cabinet size 36"



Optional Accessories



MB1612



DBR10S

Included Accessories

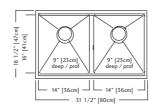


DESIGNER SERIES - TOPMOUNT SINKS

KCD33/9-10A



- 10 mm radius coved corners
- Bowls are pitched to the center of the wastehole
- Recommended minimum cabinet size 33"



Included Accessories









GB712M

Optional Accessories

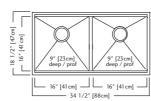


DBR10S

KCD36/9-10A



- 10 mm radius coved corners
- Recommended minimum cabinet size 36"



Included Accessories





BGDS16S BGDS16S





GB712M C10S

Optional Accessories

DBR10S

KCS33/10-10A



- A generous 10" deep single bowl
- 10 mm radius coved corners
- Recommended minimum cabinet size 33"

- 18 1/2* [47cm] -- 16* [41cm] --10" [25cm] deep / prof 30° [76cm] 31 1/2" [80cm]

Included Accessories



BGDS30S





Optional Accessories

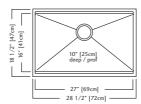


DESIGNER SERIES - TOPMOUNT SINKS

KCS30/10-10A



- 10 mm radius coved corners
- Recommended minimum cabinet size 30"



Included Accessories



BGDS27S





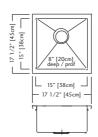
Optional Accessories



KCS21SR/8-10BG



- 10 mm radius coved corners
- Recommended minimum cabinet size 21"



Included Accessories



BGDS15S

Optional Accessories

C20S



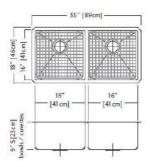
DBR10S

DESIGNER SERIES - UNDERMOUNT SINKS

KCUD36/9-10BG



- Two large 9" deep equal sized bowls
- 10 mm radius coved corners
- Recommended minimum cabinet size 36"



Included Accessories





BGDS16S BGDS16S

Optional Accessories

MB1612

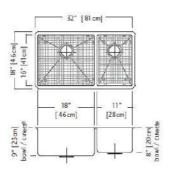


DBR10S

KCUC33R/9-10BG



- An extra large 9" deep bowl and a small 8" deep bowl
- 10 mm radius coved corners
- Recommended minimum cabinet size 33"



Included Accessories





BGDS18S E

BGDS11S

Optional Accessories

MB1612

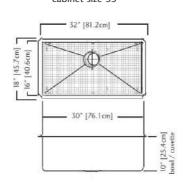


DBR10S

KCUS33A/10-10BG



- A generous 10" deep single bowl
- 10 mm radius coved corners
- Recommended minimum cabinet size 33"



Included Accessories



BGDS30S

Optional Accessories



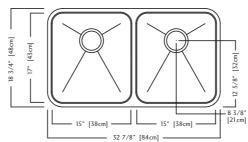
MB1612



DBR10S

KSD1UA/9D (New model for KSDU)





- *Includes stainless steel drain(s)
- *Includes cardboard template to open the surface space for the sink
- *Comes in a cardboard box for protection
- •Stainless Steel 18-10 (Cr-Ni)
- •Two big and spacious bowl
- •Spillway division®





Optional Accessories

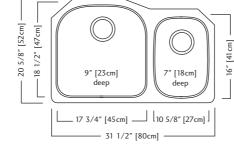




BGA1517S BGA1517S DBR10S

KSDCRU





- *Includes stainless steel drain(s)
- *Includes cardboard template to open the surface space for the sink
- *Comes in a cardboard box for protection
- •Stainless Steel 18-10 (Cr-Ni)
- •One big and one medium bowl
- •Spillway division®

Optional Accessories



MB100

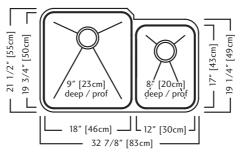






KSCM1RUA/9D (New model for KSDC2RU)





- *Includes stainless steel drain(s)
- *Includes cardboard template to open the surface space for the sink
- *Comes in a cardboard box for protection
- •Stainless Steel 18-10 (Cr-Ni)
- •One big and one medium bowl
- •Spillway division®







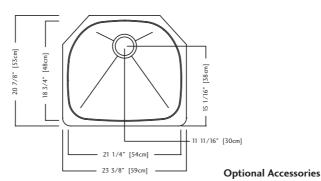
MB100 BGA1820S BGA1217S

DBR10S

KSSXUA/9D (New model for KSSXU)



- *Includes stainless steel drain(s)
 *Includes cardboard template to open the surface space for the sink
- *Comes in a cardboard box for protection



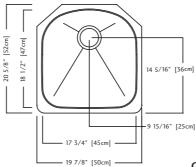
- •Stainless Steel 18-10 (Cr-Ni)
- •One big ample and comfortable bowl



KSS2UA/9D (New model for KSS2U)



- *Includes stainless steel drain(s)
- *Includes cardboard template to open the surface space for the sink
- *Comes in a cardboard box for protection



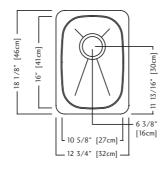
- **Optional Accessories**
- •Stainless Steel 18-10 (Cr-Ni)
- •One big ample and comfortable bowl



KSS3UA/7D (New model for KSS3U)



- *Includes stainless steel drain(s)
 *Includes cardboard template to open the surface space for the sink
- *Comes in a cardboard box for protection



- •Stainless Steel 18-10 (Cr-Ni)
- •One oval medium bowl

Optional Accessories



BG35S

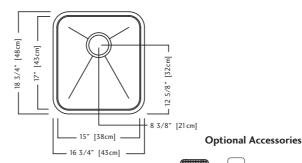




KSS4UA/9D (New model for KSS4U)



- *Includes stainless steel drain(s)
- *Includes cardboard template to open the surface space for the sink
- *Comes in a cardboard box for protection



- •Stainless Steel 18-10 (Cr-Ni)
- •One big ample and comfortable bowl

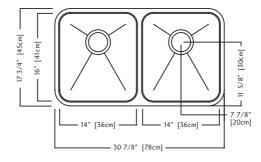
THE R. P. LEWIS CO., LANSING, MICH. ЩЩ

BGA1517S MB100 DBR10S

KSD2UA/9D (New model for KSD2U)



- *Includes stainless steel drain(s)
- *Includes cardboard template to open the surface space for the sink
- *Comes in a cardboard box for protection



Optional Accessories

- •Stainless Steel 18-10 (Cr-Ni)
- •Two big deep bowls

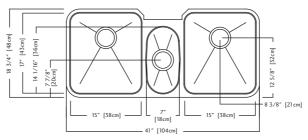






KST1UA/9D (New model for KSTU)





- *Includes stainless steel drain(s)
- *Includes cardboard template to open the surface space for the sink
- *Comes in a cardboard box for protection
- •Stainless Steel 18-10 (Cr-Ni)
- •Two big deep bowls, and one small bowl in the middle for vegetables and fruits

Optional Accessories









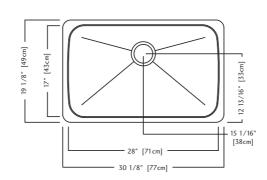


шш DBR10S

KSS5UA/9D (New model for KSS5U)



- *Includes stainless steel drain(s)
- *Comes in a cardboard box for protection



•Stainless Steel 18-10 (Cr-Ni)

Optional Accessories



MB100 •One medium ample and comfortable bowl

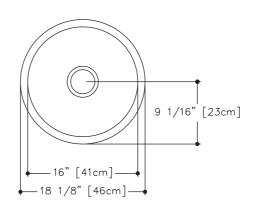
ш DBR10S

*Includes cardboard template to open the surface space for the sink

KSR1UA/9 (New model for KSRU)



- *Includes stainless steel drain(s)
- *Includes cardboard template to open the surface space for the sink
- *Comes in a cardboard box for protection



- •Stainless Steel 18-10 (Cr-Ni)
- •Round spacious bowl



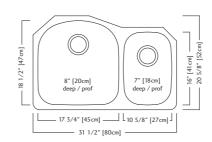
STEEL QUEEN - UNDERMOUNT

QDCU2031R/8



Ideal for european kitchen cabinets

- *Includes stainless steel drain(s)
- *Includes cardboard template to open the surface space for the sink
- *Comes in a cardboard box for protection



Optional Accessories



BG30S









QCU1831R/8

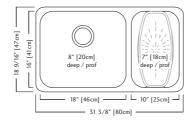


Ideal for european kitchen cabinets

*Includes stainless steel drain(s)

*Includes cardboard template to open the surface space for the sink

*Comes in a cardboard box for protection



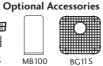
Included Accessories



шщ DBR10S





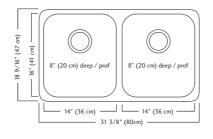




QDUA1831/8

(New model for QDU1831/8)





Ideal for european kitchen cabinets

- *Includes stainless steel drain(s)
- *Includes cardboard template to open the surface space for the sink
- *Comes in a cardboard box for protection







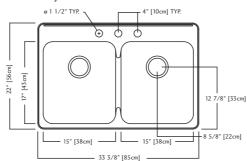


STEEL QUEEN - Inox AISI 304 18/8 20 gauge. Made in Canada

QDLA2233/8/2 (New model for QDL2233/8)



- •Stainless Steel 18-8 (Cr-Ni)
- *Includes stainless steel drain(s)
- *Includes cardboard template to open the surface space for the sink
- *Comes in a cardboard box for protection



•Two big and simetric bowls

•Two big and simetric bowls

and one in the right side

Spillway division®

•Two holes for taps, one in the middle

- •Two holes for taps, one in the middle and one in the right side
- •Spillway division®

Optional Accessories



4" [10cm]TYP









BGA1517S BGA1517S MB1809

QDL2031/8/2



Ideal for european kitchen cabinets (51 cm depth)

- •Stainless Steel 18-8 (Cr-Ni)
- *Includes stainless steel drain(s)
 *Includes cardboard template to open the surface space for the sink
- *Comes in a cardboard box for protection

ø1 1/2" [ø4cm] TYP $\overline{\mathsf{Q}}$ 1/2" [52cm] 16" [41cm] 11 3/4" [30cm] 20 _14" [36cm] 8 1/16" [20cm] - 31 1/4" [79cm]

Optional Accessories







DBR10S





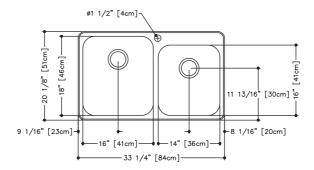
MB1610 CT11W

QCM2033/8/1



Ideal for european kitchen cabinets (51 cm depth)

- *Includes stainless steel drain(s)
- *Includes cardboard template to open the surface space for the sink
- *Comes in a cardboard box for protection



- •Stainless Steel 18-8 (Cr-Ni)
- One big and one small bowl for the maximum use of space
- One tap hole
- Includes drainers







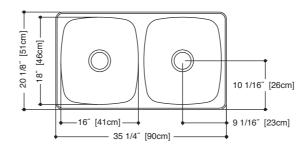
STEEL QUEEN - Inox AISI 304 18/8 20 gauge. Made in Canada

QD 2035/10



Ideal for european kitchen cabinets (51 cm depth)

- *Includes stainless steel drain(s)
- *Includes cardboard template to open the surface space for the sink
- *Comes in a cardboard box for protection



- •Stainless Steel 18-8 (Cr-Ni)
- •Two big and simetric bowls
- •One hole for taps
- •Spillway division®

Optional Accessories



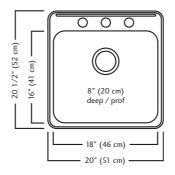
BG110S

QSL 2020/8



The best seller for reduced spaces

- *Includes stainless steel drain(s)
- *Includes cardboard template to open the surface space for the sink
- *Comes in a cardboard box for protection



- •Stainless Steel 18-8 (Cr-Ni)
- •One square deep bowl
- •1 hole for taps

Optional Accessories







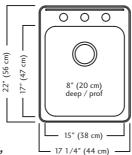
C30S DBR10S

QSLA2217/8/1



Ideal as a second sink for fruits and vegetables, or for the terrace

- *Includes stainless steel drain(s)
- *Includes cardboard template to open the surface space for the sink
- *Comes in a cardboard box for protection



- •Stainless Steel 18-8 (Cr-Ni)
- •One square deep bowl
- •1 hole for taps







DBR10S

MB1809 BGA1517S

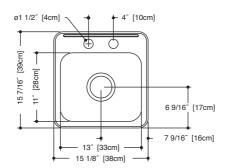
STEEL QUEEN - Inox AISI 304 18/8 20 gauge. Made in Canada.

QSL 1515/6



Ideal for european kitchen cabinets (51 cm depth)

- *Includes stainless steel drain(s)
- *Includes cardboard template to open the surface space for the sink
- *Comes in a cardboard box for protection

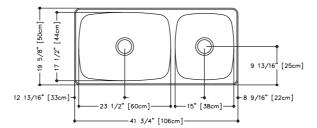


- •Stainless Steel 18-8 (Cr-Ni)
- •Two big and simetric bowls
- One hole for taps
- •Spillway division®

QC 1942/12 QC 1942/7



- *Includes stainless steel drain(s)
- *Includes cardboard template to open the surface space for the sink
- *Comes in a cardboard box for protection



- •Stainless Steel 18-8 (Cr-Ni)
- •One big and one medium bowl
- •One hole for tap
- •Spillway division®
- •Includes overflow in the 12" depth bowl

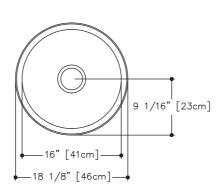
STEEL QUEEN - Inox AISI 304 18/8 20 gauge. Made in Canada

QSR 18/8



The most elegant round sink No brand can beat it

- *Includes stainless steel drain(s)
- *Includes cardboard template to open the surface space for the sink
- *Comes in a cardboard box for protection



Optional Accessories



DB14S

•Stainless Steel 18-8 (Cr-Ni)

•One round bowl

QSL 1719/8



Ideal for the terrace or bar

- *Includes stainless steel drain(s)
- *Includes cardboard template to open the surface space for the sink
- *Comes in a cardboard box for protection

- •Stainless Steel 18-8 (Cr-Ni)
- •One rectangular deep bowl
- •1 hole for tap

Optional Accessories

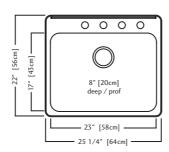


QSLA2225/8/2



(New model for QSL225/8)

- *Includes stainless steel drain(s)
- *Includes cardboard template to open the surface space for the sink
- *Comes in a cardboard box for protection



- •Stainless Steel 18-8 (Cr-Ni)
- •One spacious and deep bowl
- •2 holes for taps

Optional Accessories







DBR10S

MB1809 BGA2317S

STEEL QUEEN - ACCESSORIZED SINKS

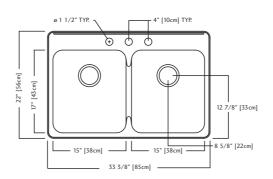
CDLA2233/8S/1



*Includes stainless steel drain(s)

*Includes cardboard template to open the surface space for the sink

*Comes in a cardboard box for protection



Included Accessories









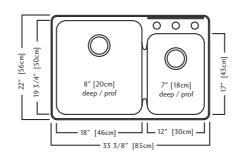
Optional Accessories





CCM2233R/8S/1





*Includes stainless steel drain(s)

*Includes cardboard template to open the surface space for the sink

*Comes in a cardboard box for protection

Included Accessories



BGA1820S



BGA1217S

Optional Accessories

ЩЩ MB1809 DBR10S

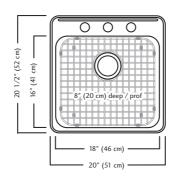
CSLA2020/8S/1



*Includes stainless steel drain(s)

*Includes cardboard template to open the surface space for the sink

*Comes in a cardboard box for protection



Included Accessories

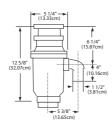






KWD33C1/EZ

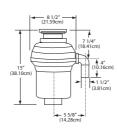




- Continuous feed
- 1/3 H.P. motor
- High-speed 1925 r.p.m. permanent magnet motor
- EZ mount installation system
- Stainless steel grinding components
- Includes factory installed power cord
- Safe for properly sized septic tanks
- For use with 110-120 volts/60hz current only Includes strainer stopper

KWD50C1/EZ





Continuous feed

- 1/2 H.P. motor
- High-speed 2700 r.p.m. permanent magnet motor
- EZ mount installation system
- Stainless steel grinding components
- Sound insulated shell
- Includes factory installed power cord
- Safe for properly sized septic tanks
- For use with 110-120 volts/60hz current only Includes strainer stopper

KWD75C1/EZ





Continuous feed

- 3/4 H.P. motor
- High-speed 2700 r.p.m. permanent magnet motor
- EZ mount installation system
- Stainless steel grinding components
- Sound insulated shell
- Includes factory installed power cord
- Safe for properly sized septic tanks
- For use with 110-120 volts/60hz current only
- Includes strainer stopper

KSD100

KSD150





Soap Dispenser - Chrome

Soap Dispenser - Satin Nickel

1130



Stainless steel strainer assembly with Easy Seal assembly basket, galvanized shell and tailpiece

1135



Stainless steel strainer assembly with polypropylene shell and tailpiece

MB20



Maple cutting board 19 3/4" x 16 1/4" x 1" 502 x 413 x 25 mm

MB1809



Cutting Board 18" x 9" x 1" 457 x 229 x 25 mm FUN# 112.0183.343

MB100



Maple cutting board 24 11/16" x 11 15/16" x 1" 627 x 303 x 25 mm

MB1610



Maple cutting board 16 3/4" x 10 1/2" x 1" 425 x 267 x 25 mm FUN#112.0061.317

MB1710




Maple cutting board 18" x 11" x 1" 418 x 297 x 25 mm

MB1612



Maple cutting board 16 7/16" x 11 11/16" x 1" 418 x 297 x 25 mm

BG10S



Polished stainless steel wire bottom grids with opening for sink strainer

14 1/4" x 11 7/8" x 1" 362 x 302 x 25 mm FUN#112.0044.785

BG11S



Polished stainless steel wire bottom grids with opening for sink strainer

14 1/4" x 15 1/4" x 1" 362 x 387 x 25 mm FUN#112.0044.786

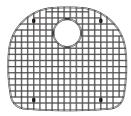
BG13S



Polished stainless steel wire bottom grids with opening for sink strainer

14 1/4" x 8 1/4" x 1" 362 x 210 x 25 mm FUN#112.0055.507

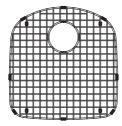
BG20S



Polished stainless steel wire bottom grids with opening for sink strainer

17 1/8 po x 19 9/16 po x 1 po 435 x 497 x 25 mm FUN#112.0055.434


BG30S



Polished stainless steel wire bottom grids with opening for sink strainer

16 7/8" x 16 3/16" x 1" 429 x 411 x 25 mm FUN#112.0055.435


BG35S



Polished stainless steel wire bottom grids with opening for sink strainer

14 1/4" x 8 1/2" x 1" 362 x 216 x 25 mm FUN#112.0044.796

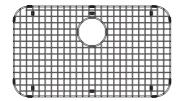
BG65S



Polished stainless steel wire bottom grids with opening for sink strainer

14 3/4" x 9 1/2" x 1" 375 x 241 x 25 mm FUN#112.0044.791


BG90S



Polished stainless steel wire bottom grids with opening for sink strainer

14 5/8" x 25 1/4" x 1" 371 x 641 x 25 mm FUN#112.0044.794

BG110S



Polished stainless steel wire bottom grids with opening for sink strainer

13 1/4" x 11 7/8" x 1" 337 x 302 x 25 mm FUN#112.0040.526

BGA1517S



Polished stainless steel wire bottom grids with opening for sink strainer

15" x 13" x 1" 381 x 330 x 25 mm FUN#112.0174.872

BGA1820S



Polished stainless steel wire bottom grids with opening for sink strainer

17 5/8" x 16" x 1" 448 x 406 x 25 mm FUN#112.0174.877


BGA1217S



Polished stainless steel wire bottom grids with opening for sink strainer

15" x 10 1/8" x 1" 381 x 257 x 25 mm FUN#112.0174.874

DBR10S



Stainless Drainer Basket with black poly feet and side bumpers

14 5/8" x 12" x 3" 371 x 305 x 76 mm FUN#112.0044.784

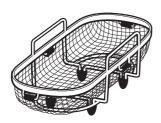
DB14S



Stainless Drainer Basket with black poly feet and side bumpers

14" diameter" x 5" high 356 mm diameter x 127 mm high FUN#112.0018.954

C20S



Stainless Mesh Colander with black poly feet and side bumpers

13 1/4" x 6" x 2 1/2" 337 x 152 x 64 mm FUN#112.0044.809


C30S



Stainless Mesh Colander with black poly feet and side bumpers

15" x 9 1/2" x 2 1/2" 381 x 241 x 64 mm FUN#112.0044.810

CT11W



ABS Drain Tray White

16 7/8" x 10 7/8" x 7/8" 429 x 276 x 22 mm FUN#112.0061.316