# 24" Compact Washer

800 Series - WAW285H2UC





WAW285H2UC White

The 800 series laundry pair is ENERGY STAR® qualified and offers matching quality, water protection, design and fast wash and dry cycles.

#### **Features & Benefits**

The Bosch 800 Series Washer with Home Connect can be operated from anywhere.

AquaStop® Plus provides extra protection against water damage.

Customized stain options treat organic oils, blood, red wine and grass.

SpeedPerfect™ provides up to 40% faster washing time.\*

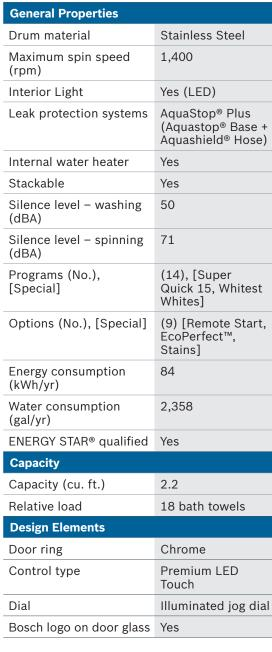
Wash up to 18 towels in one load.

\*As compared to Perm Press Heavy Soil cycle without SpeedPerfect  $^{\text{TM}}$ 









	Cotton EcoPerfect
Permanent Press	Towels
PermPHeavySoil Delicates SuperQuick 15	Whitest Whites Sanitize Hand Wash/Wool
Quick 30 Rinse	Hand Washy West  Bulky/Large Items  Drum Clean  SpeedPerfect

Technical Details	
Watts (W)	2,520
Circuit breaker if plugged into an individual circuit (A)	20
Volts (V)	208/220-240
Current (A)	10.5
Frequency (Hz)	60
Plug type	240V; NEMA 6-15 (3 prong)
Power cord included	Yes
Power cord length (in)	63 (Full Length)
Drain hose length (in)	57 (Full Length)
Inlet hose length (in)	59 (Full Length)
Door hinge	Left Side (Not Reversible)
Dimensions & Weight	
Overall appliance dimensions (HxWxD)(in)	33 1/4" x 23 1/2" x 25"
Net weight (lbs)	160
Minimum stack height (in)	67 3/4"

#### ADA compliance

- Meets ADA height and access requirements when installed on pedestal.
- Meets ADA operable parts requirements for controls and detergent dispenser.

Accessories-Optional	
Short Stainless Steel Hose (If needed for plumbing box clearance with AQS hose)	P/N 645787



WMZ20490 Pedestal

Accessories: To purchase Bosch accessories, cleaners & parts please visit www.bosch-home.com/us/store or call 1-800-944-2904 (Mon to Fri 5 am to 6 pm PST, Sat 6 am to 3 pm PST).

Notes: All height, width and depth dimensions are shown in inches. BSH reserves the absolute and unrestricted right to change product materials and specifications, at any time, without notice. Consult the product's installation instructions for final dimensional data and other details prior to making cutout.

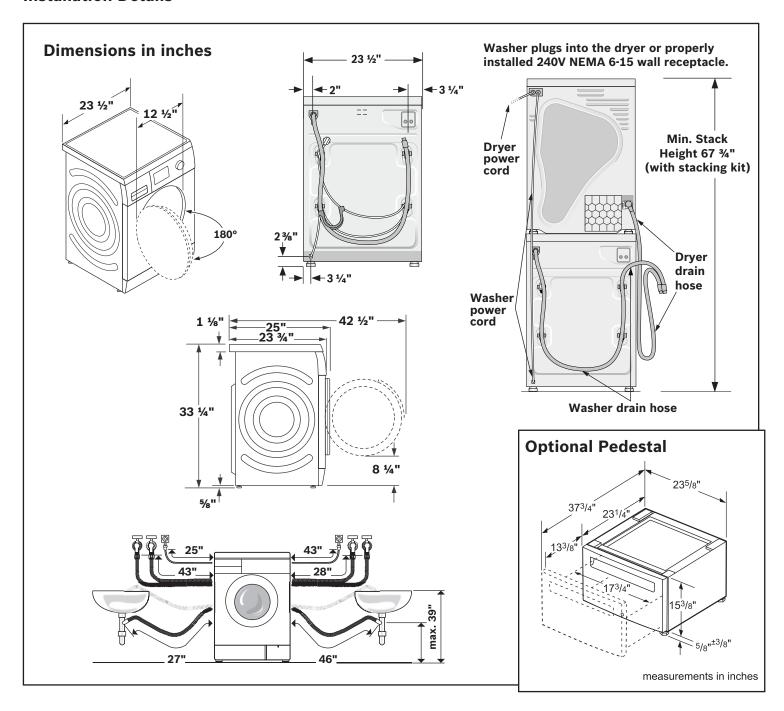
For more information on our entire line of products, go to www.bosch-home.com/us or call 1-800-944-2904

# 24" Compact Washer

800 Series - WAW285H2UC



## **Installation Details**



Accessories: To purchase Bosch accessories, cleaners & parts please visit www.bosch-home.com/us/store or call 1-800-944-2904 (Mon to Fri 5 am to 6 pm PST, Sat 6 am to 3 pm PST).

Notes: All height, width and depth dimensions are shown in inches. BSH reserves the absolute and unrestricted right to change product materials and specifications, at any time, without notice. Consult the product's installation instructions for final dimensional data and other details prior to making cutout.

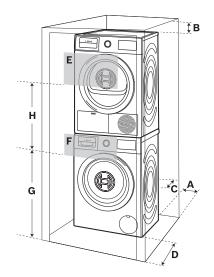
Warranties: Please see Use & Care manual or Bosch website for statement of limited warranty.

800 Series - WAW285H2UC

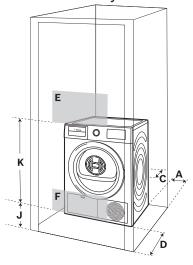


## **Installation Details**

# Closet: Stacked



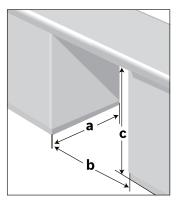
# Closet: Stand Alone (shown) or Side by Side



Clearance requirements (Minimum)			
Α	Both Sides	5/8 in.	
В	Тор	6 1/4 in.	
С	Rear	2 1/2 in.	
D	Front	2 1/2 in.	
Ventilation Area (Minimum)			
Е	Тор	63 sq. in	
F	Bottom	63 sq. in.	
Vent Spacing			
G		37 in.	
Н		26 in.	
J		3 in.	
K		29 in.	

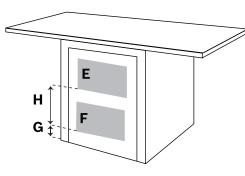
## **Enclosure Dimensions**

#### **Under Counter: (Preferred)**



Front of the appliance fully open. No doors or coverings.

#### **Under Counter: (Less Preferred)**



If the front of the appliance is covered, ventilation openings must be installed as shown and front/rear clearances adhered to according to closet installations.

Minimum open	ing dimensions
a	28 in.
b	23 7/8 in.
С	34 1/2 in.
E & F are minimum area sizes	
E	63 sq. in.
E F	_

area sizes	
G	3 in.
Н	14 in.

Accessories: To purchase Bosch accessories, cleaners & parts please visit www.bosch-home.com/us/store or call 1-800-944-2904 (Mon to Fri 5 am to 6 pm PST, Sat 6 am to 3 pm PST).

Notes: All height, width and depth dimensions are shown in inches. BSH reserves the absolute and unrestricted right to change product materials and specifications, at any time, without notice. Consult the product's installation instructions for final dimensional data and other details prior to making cutout.

Warranties: Please see Use & Care manual or Bosch website for statement of limited warranty.